



## Stay a while.

Welcome to the 2022 Kountry Star. You'll enjoy your stay in this highly
lauded coach, while you travel in elegance to far-reaching spaces.
Get there easily with a 360-horsepower Cummins engine guided by
a Comfort Drive<sup>™</sup> steering system. A full-paint Masterpiece Finish<sup>™</sup>,
in three available graphic options, assure you'll stand out. Available
eight floor plans, the Kountry Star offers you plenty of versatility and
flexibility–and a comfortable place to find some relaxation.





Roka full-paint Masterpiece Finish™

## Always a room with a view.

Whether you're looking out the windows or around the spacious interior, the 2022 Kountry Star is designed to help you take it all in. Frameless double-pane windows with tinted safety glass and slideout awning covers are included standard for a perfect view, while the Carefree Travel'r power side and entrance door awnings with Alumagard<sup>®</sup> make it easy to relax inside or out. Speaking of taking it in, the optional outdoor entertainment center with a Samsung<sup>®</sup> LED TV and a soundbar mean you don't have to miss a second of the big game, no matter where you are. N

## Arrive in elegance.

The cockpit of the 2022 Kountry Star features deluxe captain's chairs with six-way power adjustments. Side view cameras make sure you don't miss a thing around you, while you can stay on track with an optional Nav-N-Go navigation system. You'll also stay connected with your choice of WiFiRanger connectivity options for news and entertainment. And on that note, don't miss the audio system with subwoofer and Bluetooth connectivity to fill your space with crips sound.




Floor plan 4037 with Roka déco and Newport cabinetry

and



## Style and substance.

Available in a variety of configurations, enjoy the Ultralux furniture throughout the living room. Whether a jacknife sofa or recliners or optional theatre seating, the choice is yours. Keep cool with the Penguin<sup>™</sup> heat pump air conditioner, and kick back with an LED TV and Bose<sup>®</sup> soundbar. You'll also marvel at the lovely grouted luxury vinyl tile flooring–or upgraded vinyl plank flooring.



# Your personal cottage kitchen.

Whether you're out in the countryside in your Kountry Star, or sitting comfortably in a resort, your kitchen comes with you. Featuring a Suburban Elite 3 three-burner gas cooktop, a stainless steel convection microwave, and optional Whirlpool<sup>®</sup> refrigerator, you've got everything you need to enjoy a meal as simple or as glamorous as you want. An undermount stainless steel sink pairs with polished solid surface countertops, while maple cabinetry and soft-close drawers–plus an optional pantry–offer additional storage space. There are several dinette options available to suit your tastes as well.





## Slip off to sleep.

Your stay is only as comfortable as your bed, and the bedrooms of every Kountry Star are designed to for glamorous sleep. Start with the queen or king pillow-top mattress (which can be upgraded to a Sleep Number®) and the bed which fits the surrounding décor. A Samsung® LED TV is mounted across from the bed. For laundry day, an optional Splendide® twopiece stacked washer and dryer are tucked in a cabinet. And don't overlook all of the wardrobe and storage space.





## Rinse and relaxation.

There are multiple bathroom options available in the Kountry Star. From a step-up master bathroom to an available mid-ship half bath, you'll find fiberglass showers with sliding doors and cabinets loaded with storage. There are vessel sink options and rectangular undermount options. With such a vast variety, you'll find the retreat that's perfect for your needs.





# Enjoy your stay.

KOUNTRY

No matter whether your 2022 Kountry Star takes you near or far, you'll have all of the comforts and luxuries with you. Even with the exterior amenities, like the standard Carefree Travel'r awning to make the outdoor living space as comfortable as the inside–plus LED lighting so you can enjoy the night a little longer. Features include an automatic step at the entry door and hydraulic leveling jacks to make setting up camp a breeze. And they're both powered by an 8.0-kW Cummins Onan® generator. Underneath you'll find lit storage compartments, side-hinged baggage doors, and spacious passthrough basement storage so you can definitely bring along the niceties of home.

## EXTERIORS



ASHBURY EXTERIOR Awning Color: Linen Tweed



ASHBURY INTERIOR a. Furniture/Fabric b. Flooring c. Counter Top



FOUNDRY EXTERIOR Awning Color: Charcoal Tweed



ROKA EXTERIOR Awning Color: Charcoal Tweed

## INTERIOR DÉCOR



**FOUNDRY INTERIOR** a. Furniture/Fabric b. Flooring c. Counter Top



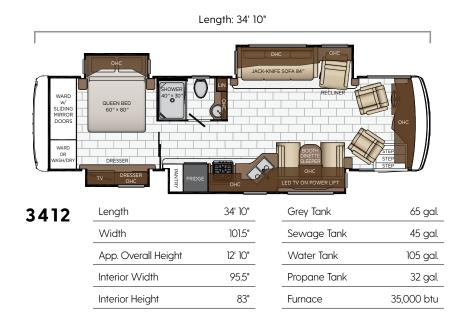
**ROKA INTERIOR** a. Furniture/Fabric b. Flooring c. Counter Top







## **KOUNTRY STAR FLOOR PLANS**





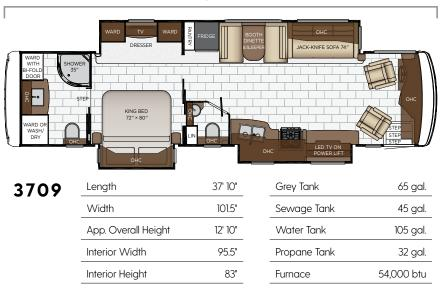
Length: 34' 10"

Length: 37' 10"

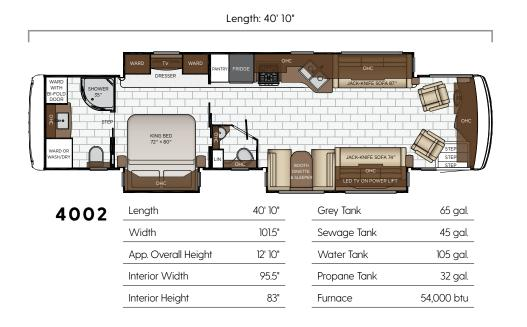


3717	Length	37' 10"	Grey Tank	65 gal.
	Width	101.5"	Sewage Tank	45 gal.
	App. Overall Height	12' 10"	Water Tank	105 gal.
	Interior Width	95.5"	Propane Tank	32 gal.
	Interior Height	83"	Furnace	54,000 btu

Length: 37' 10"



## KOUNTRY STAR FLOOR PLANS





Length: 40' 10"

65 gal.	
al.	
al.	
al.	
tu	

Length: 40' 10"









## QUALITY YOU CAN FEEL

Like a fine home, the 2022 Kountry Star is framed 16 inches on center, and is covered by a fiberglass roof with walkable decking and an integrated gutter rail.

FLOOR PLAN	ENGINE HP	AXLE RATIO	FUEL CAP.	WHEEL BASE	FRONT GAWR	REAR GAWR	TAG GAWR	GVWR	GCWR	APP. UVW	APP. NCC
3412	360	4.78	100 gal.	206	12400 lb.	21000 lb.	n/a	33400 lb.	43400 lb.	27100 lb.	6300 lb.
3426	360	4.78	100 gal.	206	12400 lb.	21000 lb.	n/a	33400 lb.	43400 lb.	26300 lb.	7100 lb.
3709	360	4.78	100 gal.	242	13500 lb.	24000 lb.	n/a	37500 lb.	47500 lb.	27900 lb.	9600 lb.
3717	360	4.78	100 gal.	242	13500 lb.	24000 lb.	n/a	37500 lb.	47500 lb.	27700 lb.	9800 lb.
4002	360	4.78	100 gal.	276	14000 lb.	24000 lb.	n/a	38000 lb.	48000 lb.	29500 lb.	8500 lb.
4011	360	4.78	100 gal.	276	14000 lb.	24000 lb.	n/a	38000 lb.	48000 lb.	27700 lb.	10300 lb.
4037	360	4.78	100 gal.	276	14000 lb.	24000 lb.	n/a	38000 lb.	48000 lb.	29600 lb.	8400 lb.
4045	360	4.78	100 gal.	276	14000 lb.	24000 lb.	n/a	38000 lb.	48000 lb.	29400 lb.	8600 lb.

#### The content in our literature depicts and describes products that are subject to change. For the most recent images and information, please visit NewmarCorp.com.

Lengths, heights, widths, and dry weights are approximate. Weight will vary based on optional equipment added to the above base weight.

GAWR: Gross Axle Weight Rating is the maximum permissible weight for an axle.

GVWR: Gross Vehicle Weight Rating is the maximum permissible weight for a fully loaded motor coach.

**GCWR:** Gross Combination Weight Rating is the value specified by the manufacturer of the vehicle as the maximum allowable loaded weight of this motor coach and any towed trailer or towed vehicle.

**UVW:** Unloaded Vehicle Weight is the weight of this motor coach as built at the factory with full fuel, engine oil, and coolants. Does not include cargo, fresh water, propane gas, or dealer-installed accessories.

**NCC:** Net Carrying Capacity is the maximum weight of all occupants, including the driver, personal belongings, food, fresh water, waste water, propane gas, tools, tongue weight of towed vehicle, dealer-installed accessories, etc., that can be carried by the motor coach.

#### Specifications supplied by the chassis manufacturer.

#### Kountry Star R-Values: Roof R-Value = 19

Sidewall R-Value = 11

Floor R-Value = 16

Basement R-Value = 4

## FEATURES AND OPTIONS



#### **EXTERIOR FEATURES**

Full-Paint Masterpiece Finish $^{\sim}$ with Clearcoat Finish
Diamond Shield Protection on Front Cap
Convex Exterior Mirrors with Remote Control and Defrost
Entrance Door with Automatic Step
Assist Handle at Entrance Door
Smart Level Hydraulic Leveling Jacks with Bluetooth Compatible Touch Pad
Mud Flaps
Rear Ladder
Rear Hitch for Towing Car
Undercoating
Hammock Backer
Wheelchair Lift on 4011
OPTIONS
Patio Hammock Package
Flag Pole Bracket
Storage Tray 30° X 90° Power Location-Bay 3 on 4011

#### CONSTRUCTION FEATURES

Gelcoated Fiberglass Exterior Sidewalls, Front and Rear Caps
Aluminum-Frame Sidewalls and Roof Construction, 16" on Center
5/8" Foam Insulation Laminated in Sidewalls and Ceiling
Polar Pak R19 Batten Insulation in Roof
One Piece Molded Fiberglass Roof
Automatic Mechanical Lock Arms on Slideout Rooms-Scissor Style
Power Opening Entrance Door for Wheel Chair Lift on 4011
OPTIONS
Egress Door with Ladder System*



#### WINDOWS, AWNINGS, & VENTS

One Piece Tinted Windshield
Frameless Double-Pane Tinted Safety-Glass Windows
Fan-Tastic® Vent with Rain Sensor in Kitchen and Bathroom
Skylight Above Shower
Carefree Traveler Power Side and Entrance Door Awning with Alumaguard and LED Strip Lighting
Slideout Awning Covers
Kitchen Window*
OPTIONS
Bunk Windows
Screen Door Over Wheel Chair Lift on 4011

#### **CHASSIS FEATURES**

Freightliner® XCR Chassis with 360Hp Cummins ISB Engine 34'-40' Floor Plans
Aluminum Wheels
Comfort Drive <sup>™</sup> Steering System with Power Column and Adjustable Control
V-Ride Drive Axle Suspension
Cruise Control
Manual Tilt and Telescope Steering Wheel with VIP Smart Wheel
Recessed Fuel Fills with Crossover to Fill from Either Side
Anti-Lock Braking System
Chassis Battery Disconnect
Glass Dash Instrument Panel

#### **AIR CONDITIONING & HEATING**

Two 15M Penguin™ Heat Pump Air Conditioners

Propane Furnace with Ducted Heat

Dash Heater and Air Conditioner

Wall Mounted Sensors for Heating and Air Conditioning

Built in Overhead Defroster Blower Fan

#### ELECTRICAL FEATURES

8.0 kW Cummins Onan® Diesel Quiet Series Generator 50 Amp Electrical Service with Flexible Cord and Automatic Transfer Switch Automatic Generator Start on Low Battery or Temperature Setting Four 6-Volt House Batteries on Pullout Tray Battery Disconnect Switch for House Battery 2000 Watt Xantrex Tru Sine Inverter Emergency Engine Start Switch Energy Management System Exterior Security Light on Doorside Midship Side Turn Signals LED Lights Recessed in Ceiling and Underneath Overhead Cabinets LED Awning Strip Lighting Manually Operated Hold-To-Run Slideout Switch 12 Volt Auxiliary Receptacle on Dashboard USB Charger At Dinette and Bedroom Night Stand USB Outlet at Dash for Driver Use 110V USB Outlet at Head of Each Bunk Area\* 110V Recept in Bed Overhead with Two Pass Through Ports Engine Block Heater Cable TV Connection Lights in Exterior Storage Compartments Interior Courtesy Lights Spare Fuses in Chassis Fuse Panel and House Fuse Panel Multiplex Lighting Control System OPTIONS Transfer Switch with Surge Protector



#### **PLUMBING & BATH FEATURES**

emand Water System	
ewage Holding-Tank Rinse	
/ater Heater Bypass System	
ometic® China Bowl Stool or Macerator Stool*	
ystems Monitor Panel	
berglass Shower with Glass Door	
xterior Shower	
/ater Filter for Entire Unit	

#### INTERIOR FEATURES

Dash Panel Color Coordinated ABS	
Interior Assist Handle at Main Entry Door	
Power Stepwell Cover	
Inlayed Six Panel Design Interior Passage Doors	
Decorative Wall Art	
Padded Vinyl Ceiling	
Vinyl Tile Floor in Kitchen, Bathroom and Living Area	
Bathroom Floor Extended into Bedroom Area	
Carpeting on Slideout Floors	
MCD Window Shades	
MCD Power Shades at Windshield and Manual Shades on Driver/Passenger Side V	Vindows
Fitted Cam-Quilted Bedspread with Picture Frame Accent and Accent Pillow	
OPTIONS	
Carpet in Bedroom	
Vinyl Plank Floor in Place of Vinyl Tile	
MCD Power Window Shades with Remote Control on 4011	

#### CABINETS & FURNITURE

Calypso Vinyl Wrapped Stile Cabinets with Glazed Mitered Doors-Matte
Concealed Hinges on Cabinet Doors
Drawers with Full Extension Ball Bearing Guides
Fixed Pantry Shelves
Soft Close Cabinet Drawers
Polished Solid Surface Countertop in Kitchen with Undermounted Stainless Steel Sink and Sink Covers
Polished Solid Surface Countertops in Bathroom and Bedroom
Ultralux Sofa and Front Seats
Plush Pillow Top Mattress
Lifts on Bed Top
Front Seats with 6 Way Power
Manual Foot Rest on Passenger Seat
Passenger Seat Work Station
Williamsburg Convertible Booth Dinette
Villa Comfort Fit Furniture
Mesh Cell Phone Holder at each Bunk Bed*
Extended Rotation Concealed Hinge for Washer Dryer Cabinet Door
OPTIONS
Combination Desk with Buffet Dinette Table, 2 Fixed and Two Folding Chairs
Arctic "B" Glazed Maple Mitered Flat Designer Cabinet Doors with Matte Finish
Bermuda Glazed Maple Mitered Flat Designer Cabinet Doors with Matte Finish
Harbour Glazed Maple Mitered Flat Designer Cabinet Doors with Matte Finish
Glacier Glazed Maple Hardwood Face Frame Mitered Flat Designer Cabinet Doors with Matte Finish
Newport Glazed Maple Hardwood Face Frame Mitered Flat Designer Cabinet Doors with Matte Finish
Buffet Dinette with 2 Fixed and Two Folding Chairs
Euro Booth Dinette with One Table Leaf on 3426
Euro Booth Dinette with Two Table Leaves, Removable Table Leg and Two Folding Chairs
Hide-A-Bed Sofa with Memory Foam Mattress
Sleep Number® R5 Square Air Mattress

Sleep Number® R5 Radius Corner Air Mattress
Power Incline Retracting Bed Base, Sleep Number® Air Mattress
Power Incline Head of Bed with Sleep Number® Air Mattress
74° Tri-Fold Sofa
Powered Theater Seating 74" with Reading Lights and Lighted Cup Holders
Powered Theater Seating 87" with Reading Lights and Lighted Cup Holders
Two Ottomans*
Two Recliners with Lampstand and Reading Lights
Full Height Bed Base on 4011
Side Hide-A-Bed 87" Sofa with Memory Foam Mattress

#### **APPLIANCES & ACCESSORIES**

30" Stainless Steel Convection Microwave with 3-Burner Cooktop
Norcold® 10 Cu. Ft. Stainless Steel Refrigerator
10 gal. Gas/Electric Water Heater with Direct-Spark Ignition
Prep for Two-Piece Washer/Dryer
Flush Gas Cooktop Cover of Matching Countertop Material
Air Horns
OPTIONS
Norcold® 12 Cf. Four-Door Refrigerator with Icemaker
Norcold® 12 Cf. Four-Door Refrigerator with Icemaker and Heated Water Line
Icemaker added to Standard Norcold® Refrigerator
Icemaker Added to Standard Norcold® Refrigerator with Heated Water Line
Whirlpool® 19.7 Cf. Refrigerator, Two 6-Volt Batteries and 22 gal. Propane Tank
Whirlpool® 19.7 Cf. Refrigerator, Two 6-Volt Batteries and 22 gal. Propane Tank and Heated Water Line
Whirlpool® 11 Cf. Refrigerator, Two-Additional 6-Volt Batteries, 22 gal. Propane Tank and Icemaker
Whirlpool® 11 Cf. Refrigerator, Two-Additional 6-Volt Batteries and 22 gal. Propane Tank
30" Stainless Steel Convection Microwave in Kitchen Overhead on 4011
Splendide® Two Piece Stacked Washer and Dryer
Fireplace in Living Area*
Central Vacuum with Tool Kit

Truma Comfort Plus Continuous Hot Water Heater

ENTERTAINMENT

#### AUDIO, VIDEO & ACCESSORIES

ED TV in Living and Bedroom Areas, TV Sizes Vary per Floor Plan $\!\!\!^*$	
amsung° 50° 4K LED Televator TV in Living Area, on Selected Floor Plans*	
ash Radio with Harman/JBL 180 Watt Sound System and Subwoofer	
luetooth Microphone for Dash Radio	
earview Color Monitor System with Audio	
ide View Cameras Displayed onto Rear View Monitor Screen	
Vinegard Digital Crank Up TV Antenna	
atellite Prep on Roof	
V Jack and 110 Volt Recept in Door Side Exterior Storage Compartment	
igh Definition Component Wiring	
ose® Soundbar Sound System	
) Bc Fire Extinguisher, Smoke Detector, Propane and Carbon Monoxide Detector	
OPTIONS	
amsung® 43" LED TV in Front Overhead	
0° TV on Televator with Fireplace on 4011	
wo 19* Skyworth TV/DVD Monitors at each Bunk*	
ite Dash Radio, 6.5" Monitor with Nav-N-Go Navigation System	
xterior Entertainment Center in Sidewall with Samsung® 43" LED TV and Soundb	ar
xterior Entertainment Center in Storage Compartment with Samsung® 43* LED TV and oundbar	
irius® Satellite Radio with Antenna (Does Not Include Monthly Subscription)	
ViFi Ranger Denali/Spruce LTE	
ViFi Ranger Tenton/Poplar Combo	
Vinegard Automatic Dome Satellite Dish-for STD/HD, DIRECTV STD and Bell Canada	
Vinegard Automatic Open Face Satellite Dish-for HD and Bell HD TV	
Vinegard Automatic Open Face SWM Satellite Dish-for DIRECTV STD/HD	
Vinegard In-Motion Dome Satellite Dish-for STD/HD, DIRECTV STD and Bell Canada	
Vinegard Rayzar Automatic Digital TV Antenna	

\*Check with dealership on floor plan availability.

The content in our literature depicts and describes products that are subject to change. For the most recent images and information, please visit NewmarCorp.com.

## The Newmar Customer Experience

The Newmar difference goes beyond our industry-leading motor coaches to provide you with an unrivaled ownership experience.



#### QUALITY FROM THE START

Every Newmar is crafted one at a time by folks who have spent an average of eight years building them. And each coach we assemble must undergo more than 1,000 tests and checks before ever leaving our factory.



#### FRIENDS FOR LIFE

Meet fellow owners through the Newmar Kountry Klub, a top social club for RV travelers that hosts rallies and other special events throughout the U.S. and Canada.



#### CAREFULLY SELECTED DEALERS

We view our dealership network in terms of quality, not quantity. Each of our dealers acts as a partner in our shared mission to exceed your highest of expectations, for an ownership experience that's second to none from day one.



#### SEAMLESS SERVICE

When you join the Newmar family, we pair you with a dedicated service specialist with expert knowledge of your exact coach. Available 24/7, our service specialists guarantee dealer warranty authorizations within four business hours and ship all in-stock parts the same day, free of charge.

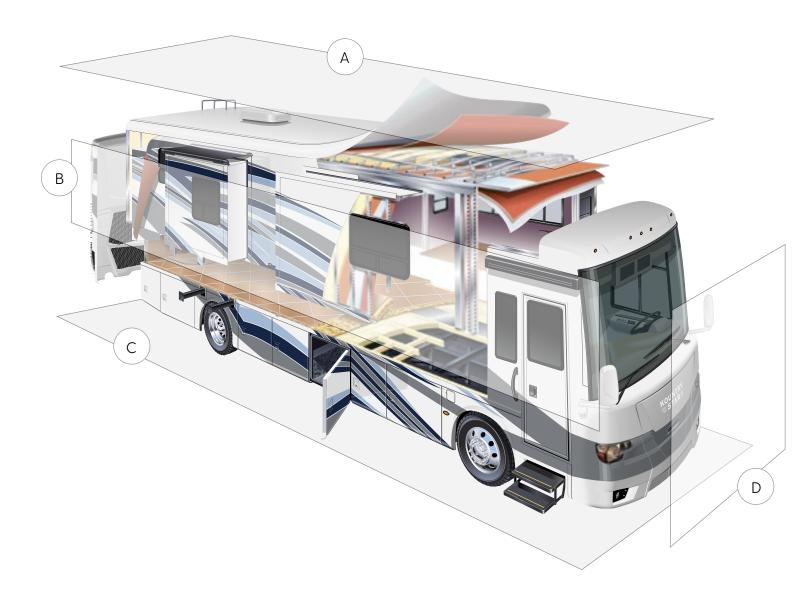
#### EVERYTHING IN ONE PLACE

As a Newmar owner, you'll find resources specific to your coach through Newgle, an easy-to-use knowledge base that houses everything from user guides to technical support documents.

1		1			
/			C	2	
	г				
	Ŀ				
× .	Ŀ				
/					

#### **ROCK-SOLID PROTECTION**

All models include a one-year/unlimited mileage limited warranty and a five-year, non-transferable structural warranty that covers your coach's superstructure in the event it fails to perform. Ask your Newmar dealer for more details.



## A. ROOF

Fiberglass Roof

Batten Insulation

A/C Ducting

16" on Center Aluminum Rafter Framing

Kraft Paper Vapor Barrier

5/8" Bead Foam

3/16" Panel

Padded Vinyl Overlay

## **B. SIDEWALL**

Interior Wall Panel 5/8" Bead Foam Kraft Paper Vapor Barrier Batten Insulation Composite One-Piece Gelcoat Exterior Sidewall Aluminum Framing

## C. FLOOR

Tile

5/8" Floor Decking

**Batten Insulation** 

16" on Center Wood Framing

Polyethylene Moisture Barrier

## D. EXTERIOR

15M Penguin<sup>™</sup> Heat Pump Central Air Conditioners

One-Piece Bonded Windshield

Coated Aluminum Wheels

Frameless, Double-Pane, Tinted Safety Glass Windows Side-Hinged Baggage Doors with

Optional Pull-Out Tray

**Our Partners** 

Newmar Quality Begins with the Company We Keep

You deserve class-leading performance from names you can trust. That's why we only work with suppliers dedicated to providing our customers with unrivaled guality, comfort, and support.

#### BASF = BA

We create chemistry

The Coatings division of BASF is a global expert in the development and production of innovative and sustainable OEM and refinish coatings that deliver solutions beyond your imagination.



## INDUSTRIAL FINISHES

Industrial Finishes has supported RV manufacturers for over four decades. The Industrial Finishes paint process delivers uncompromising quality, providing your coach with a true "Masterpiece" finish.



#### Driven By You

## FREIGHTLINER CUSTOM CHASSIS

Freightliner Custom Chassis Corp. (FCCC) is renowned for delivering the industry's best ownership experience through exceptional 24/7 factory-direct support, exceptional ride and handling, and developing high-performance innovations such as DRIVETECH. It's the only RV driving system that prioritizes safety and automotive luxury by putting every command at your fingertips.

## RIVERPARK RIVERPARK

At RiverPark, we proudly represent the leading brands in consumer electronics-brands you know and trust to provide exceptional guality and innovative technology. Newmar features Samsung's incredible 4K TVs, Xite Infotainment systems featuring Nav-N-Go Navigation, Bose soundbars, and JBL and Infinity premium audio. Step into a 2022 Newmar and experience dazzling audio and video performance throughout the coach.



#### **SPARTAN MOTORS**

Spartan Motors is an American company with over 30 years of experience designing and manufacturing the premier motorhome chassis, which provides superior performance, exceptional safety ratings, and industry-leading technology.



## When You Know the Difference.

Newmar Corporation | 355 N Delaware St | PO Box 30 | Nappanee, IN 46550-0030 | 574-773-7791 | Fax 574-773-2895 NewmarCorp.com